

DMK 457



Pressure Transmitter for Shipbuilding and Offshore

Ceramic Sensor

accuracy according to IEC 60770: 0.5 % FSO

Nominal pressure

from 0 ... 400 mbar up to 0 ... 600 bar

Output signals

2-wire: 4 ... 20 mA others on request

Special characteristics

- LR-certificate (Lloyd's Register)
- ▶ DNV•GL Approval (Det Norske Veritas
 - Germanischer Lloyd)
- ► ABS-certificate (American Bureau of Shipping)
- CCS-certificate (China Classification Society)
- pressure port CuNiFe (sea water resistant)
- oxygen application

Optional versions

 IS-version
 Ex ia = intrinsically safe for gases and dusts The pressure transmitter DMK 457 with ceramic sensor has been designed for typical applications in shipbuilding and offshore constructions as alternative to our pressure transmitter DMP 457 with piezoresistive stainless steel sensor.

In combination with the copper-nickel-alloy the DMK 457 is suitable for seawater, e.g. level measurement in ballast tanks, etc.

Preferred areas of use are

Drives



Compressors
Boiler
Pneumatic Control Systems
Oxygen Applications



Fuel and Oil



Water and Sea Water



+49 (0) 92 35 / 98 11- 0

Fax: +49 (0) 92 35 / 98 11- 11















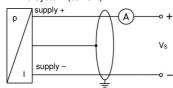
Input pressure range																			
<u> </u>	[har]	-1 0	0.4	0.6	1	1.6	2.5	4	6	10	16	25	40	60	100	160	250	400	600
, ,	[bar]		-	0.6	1	1.6	2.5	4		10	16	25	40	60	100	160	_	_	600
	H ₂ O]	-	-	6	10	16	25	40		00	160	250	400	600	-	-	-	-	-
Overpressure	[bar]	4	1	2	2	4	4	10		20	40	40	100	_	200	400	400	600	800
Burst pressure ≥	[bar]	7	2	4	4	5	5	12	12	25	50	50	120	120	250	500	500	650	880
Vacuum resistance		P _N ≥ 1 P _N < 1					m res	istan	ce										
Output signal / Supply		IIN	Dai.	711100	lucsi														
Output signal / Supply Standard		2-wire	. ,	1 2	0 m Δ	/ V-	= 8	32	V										
Option IS-protection		2-wire		1 2	0 mA	/ V s	= 10	3 <u>2</u> 28	V _{DC}										
Performance			•	· <u>~</u>	0 1117	17 \$5	_ 10	20	▼ DC										
Accuracy ¹		IEC 60	770.	< + () 5 %	FSC)												
Permissible load		R _{max} =																	
Influence effects		supply																	
		load:		05 %															
Long term stability		≤ ± 0.3	3% FS	SO / y	ear a	at refe	erence	e con	ditions										
Response time		<pre> ≤ ± 0.3% FSO / year at reference conditions < 10 msec</pre>																	
¹ accuracy according to IEC 6077								resis,	repeata	bility,	·)								
Thermal effects (Offset and	Spar	-																	
Thermal error		≤ ± 0.2							ensated										
Permissible temperatures		mediu	m: -4	0 1	25 °(<u>ک</u>	ele	ctron	ics / en	viro	nmen	t: -40	85	°C	S	torage	: -40	100	°C
Electrical protection																			
Short-circuit protection		perma																	
Reverse polarity protection		no dar																	
Electromagnetic compatibility		emissi		ia imr	nunii	y acc	corain	g to											
		- EN 61326 - DNV•GL (Det Norske Veritas • Germanischer Lloyd)																	
Mechanical stability		1 5.11	<u> </u>	50111	0.0.0	0 101	itao	<u> </u>	Tarrio or 1	<u> </u>	ioyu ₎								
Vibration		4 g (ag	cord	na to	DNV	/•GI ·	class	BC	urve 2 /	has	sis: IF	C 600	168-2-	6)					
Materials		· g (a.		ng to			0.000	,,		-		-		<u> </u>					
Pressure port		Standa	ard:			stai	nless	stee	1.4404	4 (3	16L)								
·		option	2:			Cult con G1/	Ni10F inection	e1Mr on G N 38	n (sea v 1/2" DIN 52, G1/	vate V 38	r resi 52, G	1/2" E	EN 837	7, G1/	2" ope	en por	t,		
Housing		standa	2:			Cul por	Ni10F t in C	e1Mr uNi1(1.4404 n (sea v)Fe1Mr	vate 1	r resi	,			ation v	with p	essur	е	
Calala ala adla		option TPE -I		housi	ng:				11.440								-:1		- 11:
Cable sheath		IPE -	U						nt, halo nst salt,						nce a	gainsi	on an	ia gas	oiine,
Seals (media wetted)		standa	ard:			FKI		9		-		.,	,	,					
,		option	:			FF	KM (o	nly fo	or P _N ≤	100	bar)					oth	ners o	n requ	ıest
Diaphragm		ceram																	
Media wetted parts		pressu	ire po	rt, se	als, d	diaph	ragm												
² IS-version on request																			
Category of the environmer	it	EVV/4		/2 C	41\/0		14							mhs:	of acc	tific = 1	. 10/0	OOF	
Lloyd's Register (LR) ³ Det Norske Veritas •		EMV1 tempe			viv3,	⊏IVIV	4			D								0055	
Germanischer Lloyd (DNV•GI	1)	humid		.						В			nu	mber	oi cer	เมเนสเซ	;. IAA	10000	iun
demianisoner Lloyd (DNV*GI	∟)	vibrati								В									
		electro		netic (comr	atibil	itv:			В									
		enclos	_				., .			D									
3 for P_N ≤ 160 bar										_									
Explosion protection																			
Approvals		IBExU	J 10 A	TEX	1068	3 X /	IEC	Ex IE	BE 12.0	027	X								
DX19-DMK 457		zone (Γ4 Ga Τ 85°												
Safety technical maximum va	lues	zone 20: II 1D Ex ia IIIC T 85°C Da																	
Permissible temperatures for		in zon		hiah			. 60 °(. 70 °(n p _{atm} 0	.8 ba	ar up	to 1.1	bar						
environment		in zon	e 1 01	mgm															
		cable			e: :	signa	l line/	shield	d also s d also s										

Miscellaneous							
Option oxygen application	for $P_N \le 25$ bar: O-ring in FKM Vi 567 (with BAM-approval)						
	permissible maximum values are 25 bar/150° C						
Current consumption	max. 25 mA						
Weight	approx. 140 g (with ISO 4400)						
Installation position	any						
Operational life	> 100 x 10 ⁶ pressure cycles						
CE-conformity	EMC Directive: 2014/30/EU	Pressure Equipment Directive: 2014/68/EU (module A) 4					
ATEX-directive	2014/34/EU						

⁴ This directive is only valid for devices with maximum permissible overpressure > 200 bar

Wiring diagram

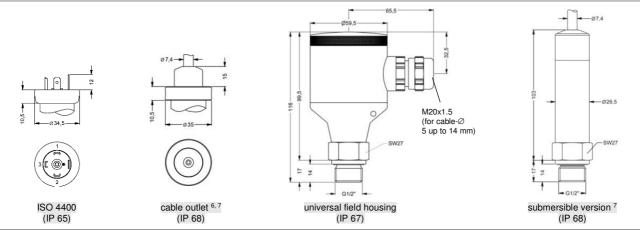
2-wire-system (current)



PIN	con	ngu	ratio	n

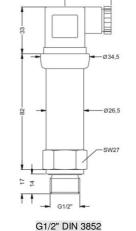
Electrical connection	ISO 4400	Field housing	cable colour (IEC 60757)
Supply +	1	IN +	wh (white)
Supply –	2	IN -	bn (brown)
Shield	ground pin	I	gnye (green-yellow)

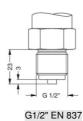
Electrical connections 5 (dimensions in mm)



⁵ Generally shielded cable has to be used! Cable versions are delivered with shielded cable. For ISO 4400 the use of shielded cable is compulsory.

Mechanical connection (dimensions in mm) standard option





1/2" NPT

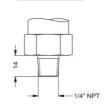
1/2" NPT





© 2018 BDJSENSORS GmbH - The specifications given in this document represent the state of engineering at the time of publishing. We reserve the right to make modifications to the specifications and materials

G1/4" DIN 3852



1/4" NPT

-Ø10

G1/4" EN 837

G1/2" open port DIN 3852 (≤ 40 bar)

DMK457_E_080118

pressure measurement

Tel: +49 (0) 92 35 / 98 11- 0 +49 (0) 92 35 / 98 11- 11 Fax

⁶ tested at 4 bar or 40 mH₂O for 24 hours

⁷ shielded cable with integrated air tube for atmospheric reference (for nominal pressure ranges absolute, the air tube is closed); different lengths available



Ordering code DMK 457 **DMK 457** Pressure in bar, gauge 5 9 0 5 9 1 in bar, absolute 5 9 2 5 9 3 in mH₂O, gauge in mH₂O, absolute [mH₂O] [bar] 0 0 0 0 0 0 0.4 6 0.6 6 0 0 1 6 0 1 5 0 1 0 0 1 10 1.0 16 1.6 25 25 40 4.0 0 0 1 0 0 2 6 0 2 60 6.0 100 10 160 16 6 0 2 5 0 2 0 0 2 0 0 3 6 0 3 5 0 3 0 0 3 1 0 2 250 25 400 40 600 60 100 160 250 400 600 customer 9 9 9 consult 4 ... 20 mA / 2-wire the Intrinsic safety 4 ... 20 mA / 2-wire Ε consult Accuracy 0.5 % 5 customer 9 consult Electrical con Male and female plug ISO 4400 (for cable Ø 4...6 mm) G 1 0 Male and female plug ISO 4400 GL right G 0 0 (for cable Ø 10...14 mm) reserve the Male and female plug ISO 4400 GL $^{\rm 1,\,2}$ G 0 (for cable Ø 4.5...11 mm) Cable outlet (TPE-U-cable) 3 Field housing stainless steel 8 0 8 We, Submersible version (1.4404 / 316L) Т Т 3 publishing. with TPE-U-cable ³ Submersible version (CuNiFe) T S 3 with TPE-U-cable 3 time of customer 9 9 9 consult Mechanical connection 1 0 0 2 0 0 3 0 0 4 0 0 H 0 0 N 0 0 N 4 0 G1/2" DIN 3852 the G1/2" EN 837 G1/4" DIN 3852 G1/4" EN 837 G1/2" DIN 3852 open pressure port 1/4" NPT customer 9 9 consult the FKM FFKM ⁵ customer 9 consult Stainless steel 1.4404 (316L) Copper-Nickel-alloy (CuNi10Fe1Mn) 6 customer consult this Diaphragm Ceramics Al₂O₃ 96% 9 customer consult Special version 0 0 0 0 0 7 9 9 9 standard oxygen application 7 customer consult

© 2015 BD|SENSORS GmbH - The.

¹ Shielded cable has to be used! Cable versions are delivered with shielded cable.

² female plug is GL-approbated

³ cable with integrated air tube for atmospheric pressure reference; different lengths deliverable

only for P_N ≤ 40 bar possible

⁵ only for P_N ≤ 100 bar possible

⁶ optionally for nominal pressure ranges up to 400 bar and mechanical connections G1/2" DIN 3852, G1/2" EN 837, G1/2" open port,

G1/4" DIN 3852, G1/4" EN837 in combination with housing in CuNi10Fe1Mn

oxygen application with FKM seal possible up to 25 bar