

ECHOTEL® 910

Ultrasonic, Tip Sensitive Level Control

Echotel® 910 is an integral mounted ultrasonic tip sensitive level switch with integrated DPDT relay. The Echotel® 910 is ideally suited for pump protection (also for vacuum), overflow prevention, high or low level alarm in clean liquid applications with or without foam.

FEATURES

- * Does not require any calibration.
- * Dual electrical entries and various housings are standard available.
- * A built-in averaging circuit ensures no false alarms due to most effervescence or turbulences.
- Actuation is determined by the length of the transducer and is available in lengths between 3 cm (1.20") and 254 cm (100").
- * All materials exposed to process in 316/316L SST (1.4401/1.4404).
- * Field selectable high/low level failsafe.

APPLICATIONS

- · LIQUIDS: Any clean liquids.
- · VESSELS: Any mounting position.
- · PROCESS CONDITIONS: Unaffected by
 - shifting dielectric, density, or PH
 - presence of foam, turbulence, visible vapors
 - fast drain/fill rates
 - transducer coating and air bubbles
 - vacuum conditions.

AGENCY APPROVALS

Agency	Approvals	
ATEX II 1/2 G Ex d+e/d IIC T6 Ga/Gb, flameproof enclosure		
FM/CSA ^①		
Russian Authorisation Standards ^①		
Other approvals are available, consult factory for more details		

^① Consult factory for proper model numbers and classifications

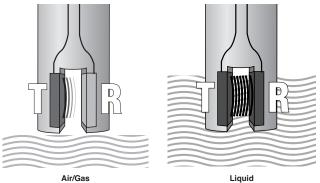
NOTE: For applications where self-checking is required, use Echotel® 961.

Rugged and cost effective



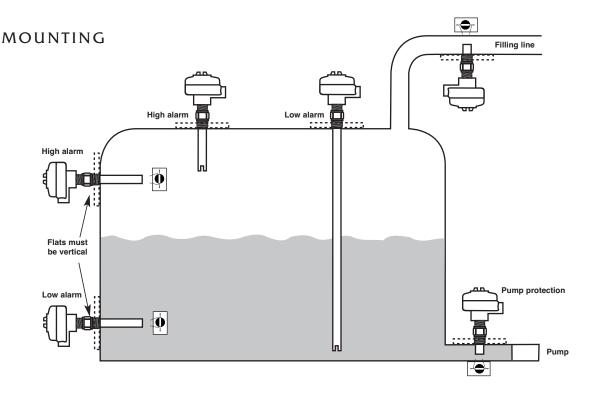
PRINCIPLE OF OPERATION

The Echotel® 910 operates on a two crystal "transmit-receive" principle. The signal is converted into ultrasonic energy and transmitted across the sensing gap toward the receiver crystal. When there is air in the gap, the high frequency ultrasonic energy will not be received. When there is liquid in the gap, the ultrasonic energy will propagate across the gap and actuate the relay.





Dry gap



ELECTRICAL SPECIFICATIONS

Description		Specification
Line Voltage (±10%)		240/120 V AC, 50-60 Hz – 24 V DC
Power Consumption		2.5 VA Nominal
Electronics Temperature		-40°C to +70°C (-40°F to +160°F)
Process Pressure/Temperature		55,2 bar at -40°C to +120°C (800 psi at -40°F to +250°F)
Response Time		0,5 s typical
Repeatability		± 2 mm (0.078")
Output Relay	Goldflash relay	DPDT, 8.0 A (resistive)
	Hermetically sealed relay	DPDT, 5.0 A (resistive)
Housing		IP 65, anti-corrosive painted cast aluminium or 316 stainless steel
Sensor material		316/316L SST (1.4401/1.4404)
Failsafe		Field selectable high or low level alarm
Electromagnetic compatibility		Meets CE requirements (EN 61326: 1997 + A1 + A2)
Approvals		ATEX II 1/2 G Ex d+e/d IIC T6 Ga/Gb, flameproof enclosure Other approvals are available, consult factory for more details

QUICK RESPONSE CELL (QRC)

Several models are available for extra quick shipment, within max. 15 days after factory receipt of purchase order, through the Quick Response Cell (QRC).

Models covered by QRC service are conveniently green coded in the selection data charts.

To take advantage of QRC, simply match the green model number codes (standard dimensions apply).

QRC delivery is limited to a maximum of 5 units per order. Contact your local representative for lead times on larger volume orders, as well as other products and options.

SELECTION DATA

Optional transducer mounting flanges

Thread-on mounting flanges can only be used in combination with 3/4" NPT process connection transducer.

Thread-on flanges for use with 3/4" NPT-M connections

ANSI B16.5 flanges		Part No.		
		Carbon steel	316/316L SST	
1"	150 lbs RF	004-5867-041	004-5867-043	
1 1/2"	150 lbs RF	004-5867-021	004-5867-001	
2"	150 lbs RF	004-5867-022	004-5867-002	
3"	150 lbs RF	004-5867-023	004-5867-003	
4"	150 lbs RF	004-5867-024	004-5867-004	
6"	150 lbs RF	004-5867-025	004-5867-005	
1"	300 lbs RF	004-5867-042	004-5867-044	
1 1/2"	300 lbs RF	004-5867-026	004-5867-006	
2"	300 lbs RF	004-5867-027	004-5867-007	
3"	300 lbs RF	004-5867-028	004-5867-008	
4"	300 lbs RF	004-5867-029	004-5867-009	
6"	300 lbs RF	004-5867-030	004-5867-010	
1"	600 lbs RF	004-5867-051	004-5867-050	
1 1/2"	600 lbs RF	004-5867-046	004-5867-045	
2"	600 lbs RF	004-5867-049	004-5867-048	

A complete measuring system consists of:

- 1. One order code for ECHOTEL® series 910 electronics and transducer
- 2. Optional: Order code for thread-on mounting flanges, consult factory for other sizes or materials

BASIC MODEL NUMBER

9 1 0 Echotel® 910, ultrasonic level switch with relay

APPROVALS/ CABLE ENTRY / HOUSING MATERIALS

Α	Weatherproof –	3/4" NPT	dual cable entry, anti-corrosive coated aluminium
V	ATEX flameproof enclosure -	3/4" NPT	dual cable entry, anti-corrosive coated aluminium
W	ATEX flameproof enclosure -	M20 x 1,5	dual cable entry, anti-corrosive coated aluminium
5	ATEX flameproof enclosure -	3/4" NPT	single cable entry, stainless steel

PROCESS CONNECTION - SIZE/TYPE

Threaded

МА	3/4" NPT
M 2	1" NPT
M 9	1" BSP (G 1")

ANSI Flanges

М	1	1"	150 lbs	ANSI RF	_
М	Ε	1"	300 lbs	ANSI RF	
М	Н	1"	600 lbs	ANSI RF	
М	С	1 1/2"	150 lbs	ANSI RF	
М	F	1 1/2"	300 lbs	ANSI RF	
М	D	2"	150 lbs	ANSI RF	
М	G	2"	300 lbs	ANSI RF	
М	J	2"	600 lbs	ANSI RF	
					_

			•	
М	R	DN 25	PN 16/25/40	EN 1092-1 Type A
М	Χ	DN 25	PN 63/100	EN 1092-1 Type B2
М	S	DN 40	PN 16/25/40	EN 1092-1 Type A
М	Υ	DN 40	PN 63/100	EN 1092-1 Type B2
М	М	DN 50	PN 16	EN 1092-1 Type A
М	Т	DN 50	PN 25/40	EN 1092-1 Type A
М	W	DN 50	PN 63	EN 1092-1 Type B2
М	Z	DN 50	PN 100	EN 1092-1 Type B2

EN (DIN) Flanges

Hygienic

M	3	1 1/2" Tri-Clamp®
М	4	2" Tri-Clamp®
М	5	DN 25 DIN 11851
М	6	DN 32 DIN 11851
М	7	DN 40 DIN 11851
М	8	DN 50 DIN 11851

INPUT POWER / RELAY OUTPUT

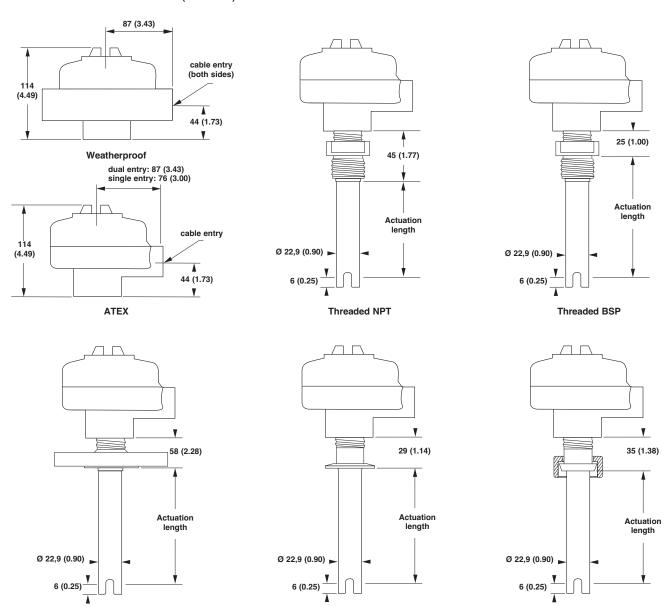
1	240 V AC/8 A DPDT goldflash relay	J	240 V AC/5 A DPDT herm. sealed relay
2	24 V DC/8 A DPDT goldflash relay	K	24 V DC/5 A DPDT herm. sealed relay
0	120 V AC/8 A DPDT goldflash relay	Н	120 V AC/5 A DPDT herm. sealed relay

ACTUATION LENGTH – Specify per cm (0.39") increment Total insertion length = actuation length + 6 mm (0.25")

0 0 3	Minimum 3 cm (1.2") – for NPT connections
0 0 5	Minimum 5 cm (2.0") – for all other connections
2 5 4	Maximum 254 cm (100.0")

complete order code for Echotel® 910

DIMENSIONS IN mm (inches)





Welded flange ANSI-EN (DIN)

QUALITY ASSURANCE - ISO 9001:2008

THE QUALITY ASSURANCE SYSTEM IN PLACE AT MAGNETROL® GUARANTEES THE HIGHEST LEVEL OF QUALITY DURING THE DESIGN, THE CONSTRUCTION AND THE SERVICE OF CONTROLS

OUR QUALITY ASSURANCE SYSTEM IS APPROVED AND CERTIFIED TO ISO 9001:2008 AND OUR TOTAL COMPANY IS COMMITTED TO PROVIDING FULL CUSTOMER SATISFACTION BOTH IN QUALITY PRODUCTS AND QUALITY SERVICE.

PRODUCT WARRANTY

ALL MAGNETROL® ELECTRONIC AND ULTRASONIC LEVEL CONTROLS ARE WARRANTED FREE OF DEFECTS IN MATERIALS AND WORK-MANSHIP FOR 18 MONTHS FROM THE DATE OF ORIGINAL FACTORY SHIPMENT. IF RETURNED WITHIN THE WARRANTY PERIOD; AND, UPON FACTORY INSPECTION OF THE CONTROL, THE CAUSE OF THE CLAIM IS DETERMINED TO BE COVERED UNDER THE WARRANTY; THEN, MAGNETROL INTERNATIONAL WILL REPAIR OR REPLACE THE CONTROL AT NO COST TO THE PURCHASER (OR OWNER) OTHER THAN TRANSPORTATION.

Tri-Clamp[®]

MAGNETROL® SHALL NOT BE LIABLE FOR MISAPPLICATION, LABOR CLAIMS, DIRECT OR CONSEQUENTIAL DAMAGE OR EXPENSE ARISING FROM THE INSTALLATION OR USE OF THE EQUIPMENT. THERE ARE NO OTHER WARRANTIES EXPRESSED OR IMPLIED, EXCEPT, SPECIAL WRITTEN WARRANTIES COVERING SOME MAGNETROL® PRODUCTS.



BE 51-105.22(QRC) JUNE 2017 June 2012

DIN 11851

UNDER RESERVE OF MODIFICATIONS

BENELUX FRANCE	Heikensstraat 6, 9240 Zele, België -Belgique Tel. +32 (0)52.45.11.11 • Fax. +32 (0)52.45.09.93 • E-Mail: info@magnetrol.be
DEUTSCHLAND	Alte Ziegelei 2-4, D-51491 Overath Tel. +49 (0)2204 / 9536-0 • Fax. +49 (0)2204 / 9536-53 • E-Mail: vertrieb@magnetrol.de
INDIA	B-506, Sagar Tech Plaza, Saki Naka Junction, Andheri (E), Mumbai - 400072 Tel. +91 22 2850 7903 • Fax. +91 22 2850 7904 • E-Mail: info@magnetrolindia.com
ITALIA	Via Arese 12, I-20159 Milano Tel. +39 02 607.22.98 • Fax. +39 02 668.66.52 • E-Mail: mit.gen@magnetrol.it
RUSSIA	Business center "Farvater", Ruzovskaya Street 8B, office 400A, 190013 St. Petersburg Tel. +7 812 320 70 87 • E-Mail: info@magnetrol.ru
U.A.E.	PO Box 261454 • JAFZA LIU FZS1 – BA03, Jebel Ali Tel. +971 4 880 63 45 • Fax +971 4 880 63 46 • E-Mail: info@magnetrol.ae
UNITED KINGDOM	Unit 1 Regent Business Centre, Jubilee Road Burgess Hill West Sussex RH 15 9TL Tel. +44 (0)1444 871313 • Fax +44 (0)1444 871317 • E-Mail: sales@magnetrol.co.uk

OUR NEAREST REPRESENTATIVE

BULLETIN N°:

EFFECTIVE: SUPERSEDES:

€ magnetrol.com