

PROTECTION AND CONTROL

RGU-100B

Type B residual current monitoring and protection relay



Why use type B residual current protection?

In recent years the use of loads with power electronics has become widespread. Type B residual current protection is the only protection that safeguards people and loads against AC, DC and AC/DC leakages.

Type A and AC residual current protection devices do not detect continuous residual currents, which are so common in loads such as variable speed drives, UPS's, EV chargers, photovoltaic installations, etc.



AC type protection

Sinusoidal alternating current



Type A protection

Pulsating sinusoidal current Pulsating alternating current



Type B protection

Sinusoidal alternating current Pulsating alternating current Direct current

Load types with DC components









VSD

UPS

Active Filters

Electric vehicle charging



Non-B type residual current protection devices become more sensitive and could even lock up when a pulsating residual current is coupled with a direct current. Those devices can be triggered unexpectedly or be blocked, affecting the service continuity and creating a serious risk to the installation and/or people.

RGU-100B

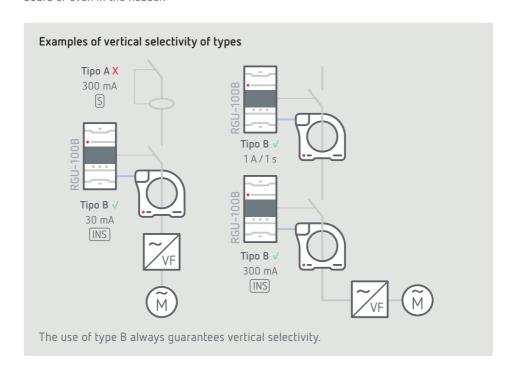
Type B residual current monitoring and protection relay

The RGU-100B is an electronic relay for protecting and monitoring residual currents (IEC 62020). It is compatible with the WGB series for B type loads (IEC 60755).

Versatility

The wide range of sensitivities, from 30 mA to 3 A, and adjustable delays, from INS to 10 s, allows using the **RGU-100B** at any point in the installation, whether at a specific location, in a distribution hoard or even in the header.

- Preventive maintenance by means of alarms
- □ Real-time display and monitoring
 - Simple to install



The most comprehensive protection



Preventive maintenance


The **RGU-100B** has a display and relay prealarms. Before an event is triggered, the device allows preventive maintenance to he scheduled when the installation is taken. offline. It also offers an event log that can be analysed to aid in troubleshooting.

Easy to install

The RGU-100B is quickly and conveniently connected to its WGB residual current transformer with an RJ-45 connector.



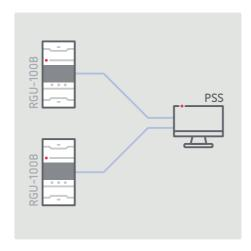




Real-time display and monitoring

Its high-contrast display, together with its RS-485 communications (Modbus RTU), allows leakage to be monitored in real time. The display changes to red when it triggers,

saving the value of the trigger current and breaking it down into its AD and DC components. This makes it easier to detect the problem and its source.



Integrated communications

RS-485 communications (Modbus protocol) for integration into PSS or any SCADA system, which makes all the monitoring, event logging and remote control features offered by the relay much easier to use.

Loads and applications with type B requirement

The RGU-100B relay, together with the WGB transformers, protects and monitors all electrical installations where, due to the type of load, the applicable law or manufacturer's requirement, it is necessary to install type B residual current protection.



Electric vehicle charging points, photovoltaic installations, etc.





Heavy industry, Data Centres, etc.





Type B residual current protection is required in any installation that contains variable drives: Industry, production lines, lifts / elevators, etc.









Technical specifications

•			
Protection and monitoring	Туре	B (IEC 60755)	
	Sensitivity range I∆n	0.03 3A	
	Delay t∆	INS, SEL, 0.02 10s	
	Transformer type	External, WGB series	
	Remote signalling	Alarm, Prealarm	
Environmental Electrical characteristics	Auxiliary power supply	85 264 VAC. (50-60 Hz) / 120370 VDC.	
	Consumption	15 VA	
	Installation category Cat III 300V	Cat III 300V	
Relay Output	Maximum open contact voltage	230 Vac	
	Maximum current	6 A	
	Maximum switching power	1.5 VA	
Digital output	Туре	Optoisolated	
	Maximum voltage	230 Vac	
	Maximum current	0.1 A	
Digital input	Туре	Potential-free contact	
	Insulation	5.3 kV	
Communications	RS-485	Modbus RTU	
Mechanical Characteristics	Fixing	DIN 46277 (EN 50022) rail or Panel with accessory	
	Dimensions	52.5 x 118 x 70 mm (3 modules)	
	Connection to transformer	Via RJ-45 connector	
	Protection degree	IP 30 terminals, Front IP 40	
	Enclosure	Self-extinguishing V0 plastic	
Standards	IEC 62020, IEC 60755, IEC 60947-2-	М	

References

Туре	Code	/∆n	Delay	Power Supply	Communications
RGU-100B	P11961.	0.03 3 A	0.02 10 s, INS, SEL	230 Vac	RS-485

Panel Adapter, code: M5ZZF00000E3

Compatible transformers

Туре	Code	Useful cross-section	I∆n	Weight
WGB-35	P11B52.	35 mm	0.03 3 A	230 g
WGB-55	P11B53.	55 mm	0.03 3 A	360 g
WGB-80	P11B54.	80 mm	0.03 3 A	570 g
WGB-110	P11B55.	110 mm	0.03 3 A	750 g

Circutor

Vial Sant Jordi, s/n 08232 Viladecavalls Barcelona (Spain) t. +34. 93 745 29 00 info@circutor.com

CIRCUTOR, SA reserves the right to modify any information contained in this catalogue.