# CVM-B100 CVM-B150



### Power analyzers for panel

#### Description

The **CVM-B100** and **CVM-B150** units are panel mounted three-phase power analyzers (dimensions: 96x96 and 144x144 mm, respectively). Both offer 4-quadrant measurement (consumption and generation). Suitable for Medium or Low voltage installations, in both 3 or 4-wire three-phase circuits, two-phase circuits with or without neutral, single-phase circuits or ARON connections.

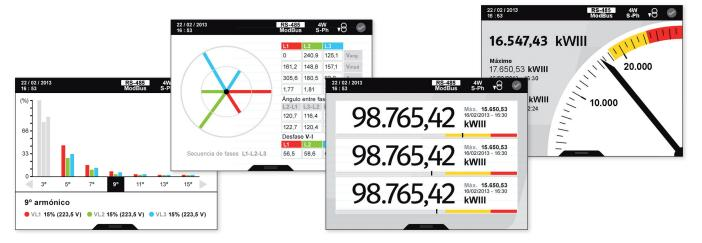
The **CVM-B100** and **CVM-B150** high-performance units feature a measurement engine that allows the user to analyse many different electrical parameters, in addition to offering a large variety of optional expansion modules for the same unit.

#### Features:

- Format: 96x96 (CVM B100) and 144x144 (CVM B150)
- High-resolution VGA colour screen
- IP 65\* front panel protection
- 5 voltage inputs (3 phases + neutral + earth) 1000 V<sub>f-f</sub>
- 4 Current inputs, ITF
- Class 0.2 voltage and current accuracy
- Class 0.5S energy accuracy
- Expandable unit, up to 4 modules, combining digital and analogue outputs, Modbus/TCP, MBus, LonWorks, Profibus, XML/Web
- Modular (optional addition of expansion modules)
- Touch-sensitive movement buttons
- Universal power supply source
- RS485 communications port (Modbus/RTU and BACnet protocols)
- Customisation of parameters to be displayed
- Operating hour indicator for preventive maintenance.

#### **Other features:**

- Innovative SCV interface (Slide, Choose & View) for versatile data display, enabling the customisation of the parameters displayed on the screen
- Electrical parameters: instantaneous, maximum, minimum (with date and time) and demand
- Incremental electrical parameters (energy), times, costs, emissions
- 3 Tariffs (can be selected via the digital input or RS485 communications)
- Capable of showing costs and kgCO<sub>2</sub> emission sources on the screen, depending on the energy consumed or generated
  - 2 Relay outputs for alarms with delay, times, ON and OFF, etc.
- 2 transistor outputs for alarms or impulse generation, with all the possible configuration parameters
- 2 digital inputs, with control over the selection of the unit's tariffs or configurable for monitoring purposes, with RS-485 Modbus communications, monitoring of logical states of other electromechanical units. (RCCBs, thermal-magnetic circuit breakers, etc.)
  - \* with sealing joint.



П

# **CVM-B100 CVM-B150**

### Power analyzers for panel

#### **Applications**

- Control and monitoring of all electrical parameters measured in any electric distribution panel and low and high-voltage connection points.
- 4 alarms (2 per transistor and 2 per relay), fully and independently programmable: low or high value, hysteresis, connection/disconnection delays, normally open or closed standby status and interlocking.
- Generation of impulses with transistor outputs, fully and independently configurable over any incremental parameter (energy, costs, kgCO<sub>2</sub>, total meter or tariff hours)
- Transducer that converts analogue signals to any instantaneous parameter that the unit can measure or calculate, with built-in expansion modules with analogue outputs.
- Display of process signals, with a built-in expansion module with analogue inputs; optional reporting of these signals to SCADA systems through communication systems
- Control of electrical load or alarm signal operations by programming the transistor or relay outputs that are built-in or added through expansion modules.
- Autonomous datalogger with web server, connected to a M-CVM-AB-Datalogger module. Enables direct monitoring of the historical data stored in the unit via a conventional web browser.

#### **400 Hz Applications**

CVM-B150 provides a version adapted to 400 Hz networks specially designed for applications such as:

- Aeronautical
- Naval - Astronautics Military

Power circuit	Power supply voltage	85265 Va.c. / 120300 Va.c. 20120 Vd.c. (SDC Model)	
	AC Frequency	4565 Hz	
	AC Consumption	CVM-B100 - 68 VA (max. 24 VA) CVM-B150 - 712 VA (max. 30 VA)	
	DC consumption	<b>CVM-B100 -</b> 34 W (max. 13 W) <b>CVM-B150 -</b> 47 W (max. 12 W)	
Voltage measurement circuit	Voltage range	500 V $_{\rm p-n}$ - 866 V $_{\rm p-p}$ (functional up to 600 V $_{\rm p-n}$ / 1000 V $_{\rm p-p})$	
	Frequency	4070 Hz, 400 Hz (only CVM-B150-ITF-HF-485-ICT2)	
	Measurement margin	7 %200% of the U <sub>n</sub> for U <sub>n</sub> =300 Vac (p-n)	
	Admissible overvoltage	750 Vac	
	Maximum consumption (limited current)	< 0.15 VA	
Current measurement circuit	Current measurement	4 (3 phases + 1 neutral)	
	Input current	/5 A or/1 A or/250 mA	
	Minimum current for class	250 mA	
	Start-up current	10 mA	
	Measurement margin	0,2200% <i>I</i> <sub>n</sub> (/5 A) 1200% <i>I</i> <sub>n</sub> (/1 A) 4200% <i>I</i> <sub>n</sub> (/250 mA)	
	Admissible overload	$2 I_{\rm p}$ permanent, 100 A t < 1 s	
	Consumption	max I <sub>in</sub> 0.9 VA	
Maximum transformation ratios	Primary V : 500,000 Primary A : 999,9 (10 kA)/5 and/1A, 632000 <b>MC</b> type Product of Primary V x Primary A < 900 MW		
Maximum meter	If (Primary A / Secondary A) < 1,000 (2 GW)		
value (total)	If (Primary A / Secondary A) ≥ 1,000 (2 TW)		
Accuracy class	Voltage	Class 0.2 ± 1 digit	
	Neutral voltage	Class 0.5 ± 1 digit	
	Current	Class 0.2 ± 1 digit	
	Neutral current	Class 1 ± 1 digit	
	Active power	Class 0.5 ± 1 digit	
	Reactive power	Class 1 ± 1 digit	
	Active energy	Class 0.5 S (/5 A) Class 1 (/1 A and/250 mA)	
	Reactive energy	Class 1 (/5 A) Class 2 (/1 A and/250 mA)	
Display of harmonics	Voltage/Current	up to 50	



# **CVM-B100 CVM-B150**

П

### Power analyzers for panel

#### **Technical features**

Connections				
Digital inputs	Selection of tariffs, states or external alarms			
	Туре	Optoisolated potential-free contact		
	Quantity	2		
	Activation current	5 mA (15 V maximum voltage of open contact)		
	Insulation	4 kV		
Digital outputs	Generation of impulses or alarms			
	Туре	NPN transistor		
	Quantity	2		
	Maximum operating voltage	48 Vdc		
	Maximum operation current	130 mA		
	Maximum frequency	1 kHz		
	Pulse duration (T on / T off)	0.3 / 0.7 ms (1 ms of a complete impulse)		
	Alarms			
	Туре	Relay		
	Quantity	2		
	Maximum operating power	1500 W		
	Maximum voltage open contacts	250 Vac		
	Maximum switching current	3 A		
	Electrical working life (400 V / 6 A)	3 x 10 <sup>4</sup> cycles		
	Mechanical working life	1 x 10 <sup>7</sup> cycles		
Built-in communications	Protocols	Modbus RTU / BACnet		
	Speed	9600115200		
	bits, parity, stop	8, n, 1 (configurable)		
Environmental	Working temperature	-10+50 °C		
conditions	Relative humidity	595%		
	Altitude	2000 m		
Build features	Format	Assembly on 96x96mm or 144x144 pane		
	Depth	110 mm w/o expansion modules (both models)		
	Front panel IP Protection	IP 40 (IP 65 with accessory)		
	Rear panel IP protection	IP 30		
Safety	Designed for CAT III 300/520 Vac installations, in accordance with EN 61010 Double-insulated electric shock protection, class II			
Standards	IEC 62053-22, ANSI (Class 0.5S), IEC 62053-24 (Class 1) / ANSI C12.1 (Class 2) IEC 61010, IEC 61000, UNE-EN 55022, Measurement in accordance with MID UL certification, IEC 61000-4-2, IEC 61000-4-3, IEC 61000-4-11, IEC 61000-4-4, IEC 61000-4-5			

### References

96	x 96	
----	------	--

Туре	Code	
CVM-B100-ITF-RS485-ICT2	M56011	
CVM-B100-SDC-ITF-485-ICT2*	M5601100F0000	
	CVM-B100-ITF-RS485-ICT2	

Power Supply 20...120 Vdc

Туре	Code
CVM-B150-ITF-RS485-ICT2	M56111
CVM-B150-SDC-ITF-485-ICT2*	M5651100F0000
CVM-B150-ITF-HF-485-ICT2**	M561H1
	CVM-B150-ITF-RS485-ICT2 CVM-B150-SDC-ITF-485-ICT2*

\* Power Supply 20...120 Vdc \*\* 400 Hz version, check the available variable on the product manual **M210B01** 



# CVM-B100 CVM-B150

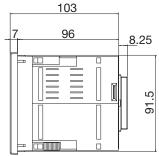
Power analyzers for panel

#### Expansion modules for CVM B150 and CVM B100

Outputs	Digital Inp.	Analogue Inp.	Communications	Protocol	Туре	Code
8 Trans.(*)	8	-	-	-	M-CVM-AB-8I-80TR	M56E01
8 relay	8	-	-	-	M-CVM-AB-8I-8OR	M56E02
3 (0/420mA)	-	4 (0/420mA)	-	-	M-CVM-AB-4AI-8AO	M56E03
	-	-	Ethernet (Bridge RS-485)	Modbus/TCP	M-CVM-AB-Modbus-TCPBridge	M56E05
	-	-	Ethernet (Bridge Ethernet)	Modbus/TCP	M-CVM-AB-Modbus-Switch	M56E0A
	-	-	Ethernet	Web/XML/PowerStudio	M-CVM-AB-Datalogger	M56E06
	-	-	MBus	MBus	M-CVM-AB-MBUS	M56E07
-	-	-	LonWorks	LonTalk ISO/IEC 14908 ANSI/EIA 7091	M-CVM-AB-LonWorks	M56E08
-	-	-		Profibus/DP	M-CVM-AB-Profibus	M56E09
			Description IP 65 sealing joint for CVM-AB (96x96) IP 65 sealing joint for CVM-AB (144x144)		Туре	Code
					IP65-AB-96	M5ZZ5U
					IP65-AB-144	M5ZZ5V

#### Dimensions

#### **CVM-B100**

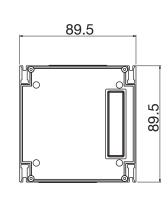


96

Window level: 92x92 mm

### **CVM-B** Module

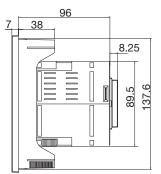


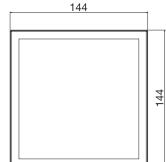


Note: Refer to the product manual for other options



#### CVM-B150





Window level: 138x138 mm

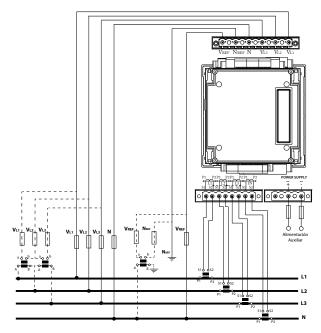
## Power analyzers for panel

#### **Connections**

Three-phase measurement, with or without voltage transformer and current transformers

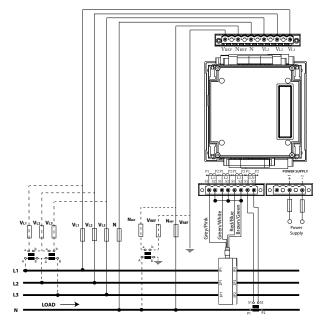
**CVM-B100** 

**CVM-B150** 



Direct phase-phase measurement with current transformers

Three-phase measurement, with or without voltage transformer and MC3 type transformers (1250 mA) + .../5 A type transformers for neutral current.



Measurement in single-phase system with or without voltage transformer

